



YXLON COUGAR EVO

THE CUSTOMIZED STANDARD WITH THE SMALLEST FOOTPRINT FOR X-RAY INSPECTION IN SMT, SEMICON AND LABORATORIES

- Next step in computed tomography and automated inspection
- Large flat-panel detector for utmost flexibility
- Best-in-class laminography with micro3Dslice and FF CT software
- Dosage mode for sensitive components
- Optimized according to customer's requirements



INNOVATION IS KEY TO

EMPOWERS

YOU

VOLUT

Evolution is the process of change

It is the will and ability to move forward, overcome new challenges and evolve accordingly. With today's technology progressing ever more, where does evolution lead us?

The future of production is Industry 4.0: smart factories based on digitally networked systems that allow automated production processes. In order to adjust to future requirements and fit the industry standard ambition, X-ray and CT quality inspection systems need to be upgraded and automation plays a major role in this transformation. In today's electronic manufacturing the amount of structures per area and their complexity is increasing and with it the need for more sophisticated software, which can process more complex images. Consequently, automated inspection and holistic data analysis is the next essential step Future smart factories are all about connectivity and self-optimizing processes. Therefore, the most valuable quality control systems are the ones that offer improved automated inspections and can become an integral part of the production line. The new Cougar EVO system is smartly designed to meet the demands of Industry 4.0, guaranteeing efficient and reliable zero fault production. It is equipped with dosage mode for especially sensitive components and a larger detector size for utmost flexibility. With the new FF CT Software it enables optimized automated X-ray and CT industrial quality inspections, delivering even more accurate results. It is the outcome of Yxlon's constant need for innovation and it is here to empower you today and in the future.

SMT inspections: grand performance for small devices

Surface-mounted devices are very small and often tightly fitted to a given area. That is why in order to get the most accurate and repeatable test results the inspection system must provide not only high performance and resolution but also be equipped with dynamic image enhancing filters.

The new Cougar EVO SMT offers the right kind of optimization for inspecting SMT devices in addition to other empowering pros:

LARGE FLAT-PANEL DETECTOR ORYX 1616

- Expanded field of view (1280 x 1280 pixel size), 50% larger compared to the previous version
- Better overview and faster working processes due to reduced steps in automated processes
- Optimized electronics for high speed and long-term stability at 24/7 operations
- Long detector lifetime due to radiation resistance

BEST LAMINOGRAPHY (micro3Dslice)

- Detailed 3D visualization for quick and easy failure analysis
- Optimally suited for large PCBs
- Results on layer level
- Non-destructive inspection of large areas
- Substantial cost savings compared to micro sectioning
- Quick and easy automated analyses of voiding at connections for reliable results

INTEGRATION IN PRODUCTION LINE

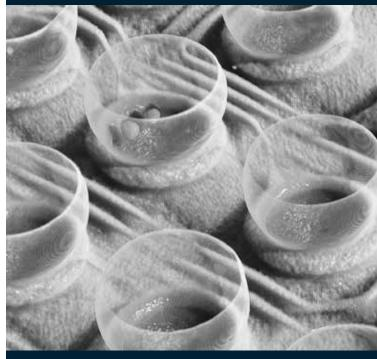
- Direct communication with inline AOI / AXI inspection systems thanks to YXLON ProLoop

ADDITIONAL PROS


- Compatible with Volume Graphics

APPLICATIONS

- PCBs
- SMT and PTH assemblies
- IGBT




Best available laminography scan of a BGA



Expanded field of view with new ORYX 1616 (top) compared to Y.Panel 1313 (bottom)

YXLON



2D overview of BGA and bumps

Semicon inspections: maximum resolution at minimum voltage

As electronic components, semiconductor devices are the key elements of the majority of electronic systems. Due to their compactness and density, their testing requires maximal image resolution at low power and low voltage. Void compilations, including multi-area voiding, need accurate, repeatable inspection routines.

The new Cheetah EVO Semi offers excellent inspection results at low power and low kV in addition to other empowering pros:

HIGHLY SENSITIVE DETECTOR & DOSE REDUCTION

- The detector's high sensitivity enables operations with reduced dose
- With the optional dose reduction kit the dose rate on sensitive components can be additionally reduced, by using filters and a collimator
- Optimized electronics for high speed and long-term stability at 24/7 operations
- Long detector lifetime due to radiation resistance

HIGH DETAIL RECOGNITION

- Operators enable the detection of the finest details through an integrated image chain

AUTOMATIC ERROR DETECTION

- Integrated error detection in FGUI (BUMPS, VOID)
- ProInsight ready (possibility of developing and integrating individual algorithms)

ADDITIONAL PROS

- Compatible with Volume Graphics
- Highly stable components

APPLICATIONS

- Wafer inspection
- 3D integrated circuit joints
- Micro-bumps
- TSV



Track to pad from a BGA ball with a big void

Laboratory inspections: leading technology for precise analysis

The inspection of electronic components during research and development are complex and need the broadest range of features and state-of-the-art technology. Computed Tomography is a must for detailed analyses of micro components such as those which are used in batteries, connectors and medical devices.

The new Cougar EVO Plus offers ultimate image resolution and highest industry CT reconstructions in addition to other empowering pros:

EXCEPTIONAL CT QUALITY

- The new ORYX 1616 detector enables CT volumes of the highest quality
- Excellent contrast-to-noise ratio
- Highly sensitive detector

VISUALIZATION BY YXLON FF CT SOFTWARE

- Integrated workflow in the FGUI user interface
- Realistic, vivid visualization due to individual 3D cinematic renderers and a preset selection of transfer functions (TF)
- The visualization of laminographic volumes have the same high quality as CT volumes, which are much more complex

- Artifact reduction such as BHR Beam Hardening Reduction, BHC Beam Hardening Correction, Ring Artifact Reduction, Noise Reduction Volume, etc.
- Clear visual fault detection

ADDITIONAL PROS

- Compatibility with Volume Graphics
- New detector ORYX 1616:
- · High speed
- Consistent image quality thanks to the stable detector temperature
- · No impact of radiation on lifetime (radiation resistant)

APPLICATIONS

- Batteries
- Connecto
- Various hard-to-see electronics components
- Medical material
- Military and space electronic



Functions that bring you forward

ONE CLICK PHILOSOPHY

One-click solutions make it easy to perform the advanced manipulations required for fast and reliable X-ray inspection. Such as:

- Click & Center
- Frame & Zoom
- PowerDrive
- Zoom+

These functions guarantee constant-intensity magnification without tube adjustments or software interpolation, and can be carried out with one simple click.

EXTENDED BGA INSPECTION

With Cougar EVO, you can quickly select and index individual balls, either manually or using automatic grid detection. A wizard guides you step-by-step through the workflow and ensures perfect accurate and repeatable results. Plus, the feature allows multiple operators to run the same inspection routines.

EXTENDED ADR INTERFACE

Cougar EVO software can be tailored to individual requirements, with operators free to define their own specific analysis. This also includes customized algorithms.

eHDR-INSPECT

To ensure highest product quality, the eHDR filter highlights complex structures with just one click. Thanks to our advanced software and enhanced 16-bit gray scale values, it detects even the slightest variances in gray scale, so that no defect will be missed. This allows you to easily see faults that were invisible before.

MULTI AREA VOID CALCULATION (MAVC)

Today's soldering connections are getting more and more complex. QFNs and other bottom-terminated devices can only be inspected using x-ray. Faulty or missing solder joints and large areas of voiding are reliably detected, and MAVC helps analyze voids in complex soldering designs. With just four parameters to adjust, setup is quick, simple, and cost-efficient. Results are consistent, repeatable, and accurate.



Ball escaped in via - 2D and 3D representation

Check out these facts

YXLON COUGAR EVO

X-ray inspection system		
Dimensions (w x d x h)	1,000 x 1,050 x 2,200 mm	
Weight	1,450 kg	
Mains connections	230 V ± 10% AC, 50/60 Hz, 1 Phase, neutral and ground conductor	
Fuse protection	16 A	
Max. power consumption	2.5 kVA	
Max. dose rate*	< 1µSv/h	

* at 100 mm distance to the cabinet surface

Inspection parts

Max. part size	440 mm x 550 mm (17" x 21")	
Max. radiographic area	310 mm x 310 mm (12" x 12")	
Max. part weight (standard)	5 kg	
Max. part weight rotation and tilt	2 kg	

General Product Features		
Time to first image (typ.)	~ 10 s	
Reconfiguration time (typ.)	< 60 s	
Acquisition time (Quick Scan) for 2000 projections	~ 3.15 min	
Reconstruction time (Quick Scan) for 2000 projections	~ 1.55 min	
Acquisition time (micro3Dslice Semicon) for 120 projections	~ 1.45 min	
Reconstruction time (micro3Dslice Semicon) for 120 projections	~ 0.30 min	
Access for sample loading	manual	
Cabinet window	380 mm x 200 mm	
Monitor	27" Ultrasharp, wide viewing angles	
Zoom+	yes	

Manipulation

Manipulation control	via mouse or joystick	
Manipulation axes	X, Y, Z(D)*	
Oblique viewing	+/-70° (140°)	

* Manipulation options for horizontal and vertical rotation and tilting available

X-ray source	FXT-160.50 Microfocus		FXT-160.51 Multifocus
Target		transmission	
Voltage range		20 – 160 kV	
Current range		0.001 – 1.0 mA	
Tube power		max. 64 W	
Target power		max. 15 W	
Target material		Tungsten	
Detail detectability	0.75 μm		< 0.3 µm
X-ray intensity control		TXI	
Image Chain			
Geometric magnification		~ 2,000 x	
Total magnification		~ 256,000 x	
Spatial Resolution	1.5 µm		0.6 µm
Detector	Y.Panel 1308	Y.Panel 1313	ORYX 1616
Max. resolution Pixel	1004 × 620	1004 x 1004	1276 x 1276
Pixel size		127 µm²	
Pixel area	128 mm x 79 mm	128 mm x 128 mm	162 mm x 162 mm
A/D transformer		16 bit	

Please note that not all components and features described in this brochure belong to the standard configurations but are part of an optional selection.

YXLON Service Engine 4.0

To support our customers' success, we created our Service Engine 4.0: first-class technical problem solver combined with high economic efficiency. This engine drives our service, our processes and our partners to detect and correct failures quickly and reliably by remote access and during on-site visits. Our service centers and our service partners worldwide are at your disposal and can be contacted by phone, e-mail or via our website.

BENEFIT FROM:

- Guaranteed operational safety
- Maximized system availability
- Minimized repair times
- Full cost control of life cycle costs
- Extended product lifetime

Our module-based approach, such as performance and feature upgrades, enable you to adapt to future requirements and safeguard your initial investment by extending the product's lifetime. With our Service Engine 4.0, fast support is provided by the way we network all service activities with our organization. We do not only see your immediate need but are predictive of your future needs.

YXLON LIFECYCLE SERVICES

Academy	full performance from day one through tailored training solutions	
SmartExchange	direct replacement of defective or worn-out components to minimize unscheduled system downtime	
SpareParts	100% compatibility and safety through Yxlon qualified spare parts	
WarrantyPass	full cost control through our customizable warranty extension program	
ServicePass	predictive maintenance and servicing, tailored to your requirements	
SmartPass	maximum system uptime for customers with particularly high demands	
LifeCyclePass	all-inclusive concept for full cost control over the entire product lifetime	
Support	fully digitalized 1st-line support organized in a worldwide expert network, available remote or on-site	
Upgrades	performance increase and new features for your Yxlon system portfolio	



Would you like to learn more about our systems? Interested in a test inspection? Please contact us by phone or e-mail. We look forward to hearing from you.

GERMANY HEADOUARTER

YXLON International GmbH

Essener Bogen 15 22419 Hamburg Germany yxlon@hbg.yxlon.com T. +49 40 527290 www.yxlon.com

USA

YXLON Sales & Service Location c/o Comet Technologies USA, Inc. 5675 Hudson Industrial Parkway Hudson, OH 44236 USA yxlon@yxlon.com T. +1 234 284 7849

CHINA

YXLON (Beijing) X-Ray Equipment Trading Co., Ltd.

C07, First Floor, Building 2 Zhongke Industrial Park 103 Beiqing Road, Haidian District 100004 Beijing China T. +86 10 88579581

JAPAN

YXLON International KK New Stage Yokohama Bldg. 1st Floor 1-1-32 Shinurashima-cho Kanagawa-ku 221-0031 Yokohama Japan T. +81 45 4501730

TAIWAN

YXLON Sales & Service Location c/o Comet Technologies Taiwan Ltd.

1st floor, No120, Guangming Rd. Shangshan Village, Qionglin Township Hsinchu County 307 Taiwan (R.O.C.) Tel: +886 35922398

YXLON International reserves the right to make changes in specifications and/or to discontinue any product at any time without notice or obligation and will not be liable for any consequences resulting from the use of this publication.

9499.211.25510.VB02